

Industrial L2/L4 8/16/24-Port 10/100/1000T + 4-Port 10G SFP+ Managed Ethernet Switch



Budget-friendly Industrial L2/L4 Switch with PoE Capability

Engineered to excel in demanding industrial settings, the IGS-4215 series stands out as PLANET's latest DIN-rail L2/L4 Managed Gigabit switches, combining performance with affordability. The series, now including the IGS-4215-8T4X, IGS-4215-16T4X, and the latest IGS-4215-24T4X, provides robust network management with IPv6/IPv4 dual-stack support and an integrated L2/L4 Gigabit switching engine. The models feature 8, 16, or 24 10/100/1000BASE-T ports and 4 10GBASE-X SFP+ fiber slots, ensuring dependable operation across a wide temperature range of -40 to 75°C. In comparison, the IGS-4215-8UP4X is a robust PoE++ solution, featuring intelligent PoE functions, a 360-watt power budget, and a rugged IP30 aluminum casing. Both switches include a USB Type C console port for seamless management, ensuring durability and reliability in challenging industrial environments.

Cybersecurity Network Solution to Minimize Security Risks

The IGS-4215 Series supports SSHv2 and TLSv1.2 protocols to provide strong protection against advanced threats. It includes a range of cybersecurity features such as DHCP Snooping, IP Source Guard, Dynamic ARP Inspection Protection, RADIUS and TACACS+ user accounts management, SNMPv3 authentication, and so on to complement it as an all-security solution.



Redundant Ring, Fast Recovery for Critical Network Applications

The IGS-4215 Series supports redundant ring technology and features strong, rapid self-recovery capability to prevent interruptions and external intrusions. It incorporates advanced ITU-T G.8032 ERPS (Ethernet Ring Protection Switching) technology and Spanning Tree Protocol (802.1s MSTP) into customer's network to enhance system reliability and uptime in various environments.

Physical Port

- 8/16/24 10/100/1000BASE-T Gigabit Ethernet RJ45 ports
- 8 ports with IEEE 802.3bt PoE++ injector function (PoE functionality is exclusive for the IGS-4215-8UP4X.)
- 4 10GBASE-SR/LR SFP+ slots, backward compatible with 1G/2.5GBASE-X SFP
- One USB Type C console interface for basic management and setup

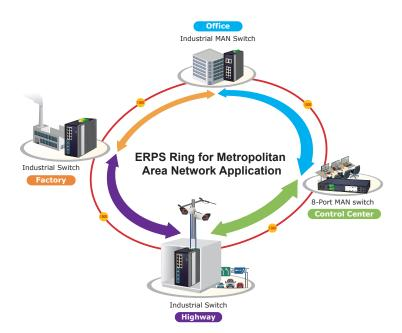
Power over Ethernet (PoE functionality is exclusive for the IGS-4215-8UP4X)

- Compliance with IEEE 802.3bt Type-4 PoE++ standard
- Backward compatible with IEEE 802.3af/at Power over Ethernet
- Powers up to 8 ports of IEEE 802.3bt PoE++ devices
- PoE budget
 - Dual power input: 360W
 - Single power input: 240W
- Supports PoE power up to 95 watts for each PoE port
- · Auto detects powered devices (PDs)
- · Circuit protection prevents power interference between ports
- Remote power feeding up to 100 meters in standard mode and 250m in extended mode
- · PoE management
 - Total PoE power budget control
 - Per port PoE function enable/disable
 - PoE port power feeding priority
 - Per PoE port power limitation
 - PD classification detection
- Intelligent PoE features
 - Temperature threshold control
 - PoE extension
 - PD alive check
 - PoE schedule

Industrial Case and Installation

- IP30 aluminum case
- DIN-rail and wall-mount designs
- IGS-4215-8UP4X: 48~54V DC (redundant power with reverse polarity protection)
- IGS-4215-8T4X/IGS-4215-16T4X/IGS-4215-24T4X: 9~48V DC (redundant power with reverse polarity protection) or 24V AC input

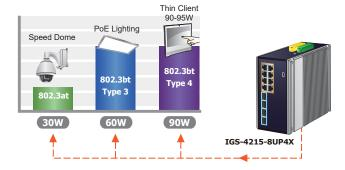




High Power and High-speed Data Delivered over 4-pair UTP Cabling

The IGS-4215-8UP4X meets the standards of IEEE 802.bt PoE++ technology and has a total power capacity of 360 watts. This allows it to supply up to 95 watts of power to each remote PoE-compliant powered device (PD) using all four pairs of standard Cat5e/6 Ethernet cabling, ensuring high power and high-speed data transmission. Compared to the conventional 802.3at PoE+, it offers triple power capacity, making it the perfect solution for higher power consuming PDs, including:

- PoE PTZ speed dome cameras
- Network devices
- Thin clients
- AIO (all-in-one) touch PCs, point of sale (POS) and information kiosks
- Remote digital signage displays
- PoE lightings



Intelligent Powered Device Alive Check

The IGS-4215-8UP4X can be configured to monitor connected PD (powered device) status in real time via ping action. Once the PD stops working and responding, the IGS-4215-8UP4X will resume the PoE port power and bring the PD back to work. It will greatly enhance the network reliability through the PoE port resetting the PD's power source and reducing the administrator's management burden.

- · Supports 6KVDC Ethernet ESD protection
- -40 to 75 °C operating temperature

Digital Input and Digital Output

- · 2 digital input (DI)
- 2 digital output (DO)
- · Integrate sensors into auto alarm system
- · Transfer alarm to IP network via SNMP trap

Switching

- Hardware-based 10/100Mbps (half/full duplex), 1000Mbps (full duplex), auto-negotiation and auto MDI/MDI-X
- IEEE 802.3x flow control for full duplex operation and back pressure for half duplex operation
- 16K MAC address table size (IGS-4215-8T4X, IGS-4215-8UP4X, and IGS-4215-16T4X)
- 32 K MAC address table size (IGS-4215-24T4X)
- · 12K jumbo frame
- · Automatic address learning and address aging

Layer 3 IP Routing Features

- Supports maximum 32 static routes and route summarization
- Routing interface provides per VLAN routing mode

Layer 2 Features

- Supports VLAN
 - IEEE 802.1Q tagged VLAN
 - Provider bridging (VLAN Q-in-Q, IEEE 802.1ad) support
 - Protocol VLAN
 - Voice VLAN
 - Private VLAN (Protected port)
 - Management VLAN
 - GVRP
- Supports Spanning Tree Protocol
 - STP (Spanning Tree Protocol)
 - RSTP (Rapid Spanning Tree Protocol)
 - MSTP (Multiple Spanning Tree Protocol)
 - STP BPDU Guard, BPDU Filtering and BPDU Forwarding
- Supports Link Aggregation
 - IEEE 802.3ad Link Aggregation Control Protocol (LACP)
 - Cisco ether-channel (static trunk)
 - Maximum 8 trunk groups, up to 8 ports per trunk group
- Supports port mirror (many-to-1)
- · Loop protection to avoid broadcast loops
- Supports ERPS (Ethernet Ring Protection Switching)
- · Link Layer Discovery Protocol (LLDP)



PD Alive Check



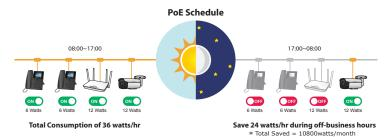
Scheduled Power Recycling

The IGS-4215-8UP4X allows each of the connected PoE IP cameras or PoE wireless access points to reboot at a specified time each week. Therefore, it will reduce the chance of IP camera or AP crash resulting from buffer overflow.



PoE Schedule for Energy Savings

Under the global trend of energy savings and contributing to environmental protection, the IGS-4215-8UP4X can effectively control the power supply besides its capability of giving high watts power. The "PoE schedule" function helps you enable or disable PoE power feeding for each PoE port during specified time intervals, which is a powerful function to help SMBs or enterprises save power and budget. It also increases security by powering off PDs that should not be in use during non-business hours.



802.3bt PoE++ Power and Ethernet Data Transmission Distance Extension

In the **"Extend"** operation mode, the IGS-4215-8UP4X functions on a per-port basis with a 10Mbps duplex operation. Remarkably, it can deliver a 40-watt PoE power output over a distance of up to 250 meters, surpassing the standard 100m limit on Ethernet UTP cables. Thus, PoE power can be supplied over a long distance without the need of additional Ethernet cabling and electrical outlets, resulting in cost savings.

Quality of Service

- · Ingress/Egress Rate Limit per port bandwidth control
- · Traffic classification
 - IEEE 802.1p CoS
 - TOS/DSCP/IP precedence of IPv4/IPv6 packets
- Strict priority and Weighted Round Robin (WRR) CoS policies

Multicast

- Supports IPv4 IGMP snooping v2, v3
- Supports IPv6 MLD snooping v1, v2
- · IGMP querier mode support
- · IGMP snooping port filtering
- · MLD snooping port filtering

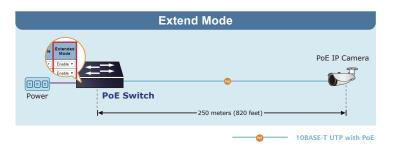
Security

- · Storm Control support
 - Broadcast / Multicast / Unknown Unicast
- Authentication
 - Built-in RADIUS client to cooperate with the RADIUS servers
 - DHCP Option 82
 - RADIUS/TACACS+ authentication
- · Access Control List
 - IPv4/IPv6 IP-based ACL
 - IPv4/IPv6 IP-based ACE
 - MAC-based ACL
 - MAC-based ACE
- MAC Security
 - Static MAC
 - MAC filtering
- · Port security for source MAC address entries filtering
- DHCP snooping to filter distrusted DHCP messages
- Dynamic ARP inspection discards ARP packets with invalid MAC address to IP address binding
- · IP source guard prevents IP spoofing attacks
- · DoS attack prevention

Management

- IPv4 and IPv6 dual stack management
- · Switch Management Interface
 - Web switch management
 - Console/Telnet Command Line Interface
 - SNMP v1 and v2c switch management
 - SSHv2, TLSv1.2 and SNMP v3 secure access
- SNMP Management
 - SNMP trap for interface Link Up and Link Down notification





Effective Alarm Alert for Better Protection

The IGS-4215 Series incorporates a Fault Alarm feature that promptly notifies users of any issues with the switches. This valuable feature eliminates the need for users to spend time locating the problem, resulting in significant time and human resource savings.

Fault Alarm Feature



- Four RMON groups (history, statistics, alarms and events)
- · User privilege levels control
- · Built-in Trivial File Transfer Protocol (TFTP) client
- · Static and DHCP for IP address assignment
- · System Maintenance
 - Firmware upload/download via HTTP/TFTP
 - Configuration upload/download through HTTP/TFTP
 - Dual images
 - Hardware reset button for system reboot or reset to factory default
- SNTP Network Time Protocol
- · Network Diagnostic
 - Cable diagnostics
 - ICMPv6/ICMPv4 Remote Ping
 - SFP-DDM (Digital Diagnostic Monitor)
- Link Layer Discovery Protocol (LLDP) Protocol and LLDP-MED
- · Event message logging to remote syslog server
- PLANET Smart Discovery Utility for deployment management
- PLANET NMS system, NMSViewerPro, and CloudViewer/ CloudViewerPro for deployment management

Digital Input and Digital Output for External Alarm

The IGS-4215 Series supports Digital Input and Digital Output through a terminal block located on its upper panel. This external alarm enables users to use Digital Input to detect and log external device status (such as door intrusion detector), and send event alarm to the administrators. The Digital Output could be used to alarm the administrators if the IGS-4215 Series port shows "link down", "link up" or "power failure".

Digital Input





Digital Output







Environmentally Hardened Design

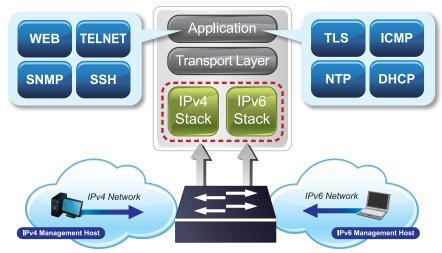
With the IP30 aluminum industrial case, the IGS-4215 Series provides a high level of immunity against electromagnetic interference and heavy electrical surges which are usually found on plant floors or in curb-side traffic control cabinets without air conditioner. Being able to operate under the temperature range from -40 to 75 °C, the IGS-4215 Series can be placed in almost any difficult environment.

Robust Protection

The IGS-4215 Series provides contact discharge of ±6KV DC and air discharge of ±8KV DC for Ethernet ESD protection. It also supports ±4KV surge immunity to improve product stability and protects users' networks from devastating ESD attacks, making sure the flow of operation does not fluctuate.

Layer 3 IPv4 and IPv6 VLAN Routing for Secure and Flexible Management

The IGS-4215-24T4X switch delivers high-performance transmission and advanced Layer 2 and Layer 4 functionalities, along with Layer 3 IPv4 and IPv6 static routing. This capability enables efficient routing between different VLANs and IP addresses, offering a secure, flexible, and straightforward networking solution for diverse applications.



Robust Layer 2 Features

The IGS-4215 Series can be programmed for advanced switch management functions such as **dynamic port link aggregation**, **802.1Q VLAN**, **Q-in-Q VLAN**, **Multiple Spanning Tree Protocol (MSTP)**, **loop** and **BPDU guard**, **IGMP snooping**, and **MLD snooping**. With dynamic port link aggregation, the switch enables the creation of a high-speed trunk. For instance, it can combine four 10G ports, creating a resilient 40Gbps connection with fail-over support. Additionally, the inclusion of **Link Layer Discovery Protocol (LLDP)** enhances Layer 2 functionality by providing essential information about neighboring devices within the local broadcast domain.



Efficient Traffic Control

The IGS-4215 Series is loaded with robust QoS features and powerful traffic management to enhance services to business-class data, voice, and video solutions. The functionality includes **broadcast/multicast/unicast storm control**, per **port bandwidth control**, **802.1p/CoS/IP DSCP QoS priority and remarking**. It guarantees the best performance in VoIP and video stream transmission, and empowers the enterprises to take full advantage of the limited network resources.

Enhancing Network Security

PLANET IGS-4215 Series offers comprehensive IPv4/IPv6 Layer 2 to Layer 4 Access Control List (ACL) for enforcing security to the edge. It can be used to restrict network access by denying packets based on source and destination IP address, TCP/UDP ports or defined typical network applications. With the protected port function, communication between edge ports can be prevented to guarantee user privacy. Furthermore, port security function allows to limit the number of network devices on a given port. The network administrators can now construct highly-secure corporate networks with considerably less time and effort than before.



Ensuring Network Integrity

The IGS-4215 Series also provides **DHCP Snooping**, **IP Source Guard** and **Dynamic ARP Inspection** functions to prevent IP snooping from attack and discard ARP packets with invalid MAC address. Its accuracy, consistency, and reliability of data can be transmitted across a network. Moreover, it ensures that information remains unaltered during transmission and that the network itself is secure from unauthorized access or attacks.

User-friendly and Secure Management

For efficient management, the IGS-4215 Series is equipped with Command line, Web and SNMP management interfaces.

- With the built-in **Web-based** management interface, the IGS-4215 series offers an easy-to-use, platform-independent management and configuration facility.
- For text-based command line management, it can be accessed via Telnet, SSH and the console port.
- By supporting the standard SNMP protocol, the switch can be managed via any SNMP-based management software.

Moreover, the IGS-4215 Series offers secure remote management by supporting SSHv2, TLSv1.2 and SNMP v3 connections which encrypt the packet content at each session

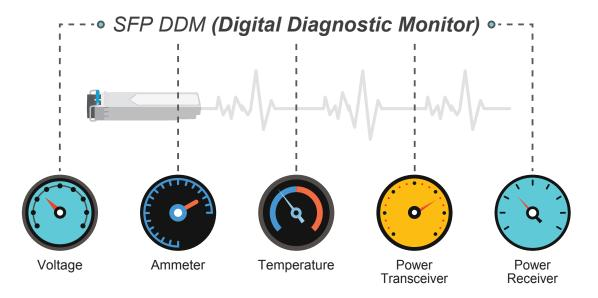


Flexible Long-distance Extension Solution

The emergence of 10G Ethernet marks a significant advancement in Ethernet technology. The IGS-4215 Series is a powerful networking device that offers **four 10G**SFP+ slots capable of supporting three different speeds. These slots can operate at **10GBASE-SR/LR or 1G/2.5GBASE-SX/LX backwards**, providing administrators with flexibility in choosing the most suitable SFP/SFP+ transceiver based on the required transmission distance and speed. With ample bandwidth and robust processing capacity, the IGS-4215 Series provides an efficient solution for administrators seeking to enhance their network infrastructure.

Intelligent SFP Diagnosis Mechanism

The IGS-4215 Series supports **SFP-DDM** (**Digital Diagnostic Monitor**) function that can easily monitor real-time parameters of the SFP for the network administrator, such as optical output power, optical input power, temperature, laser bias current, and transceiver supply voltage.





Remote Management Solution

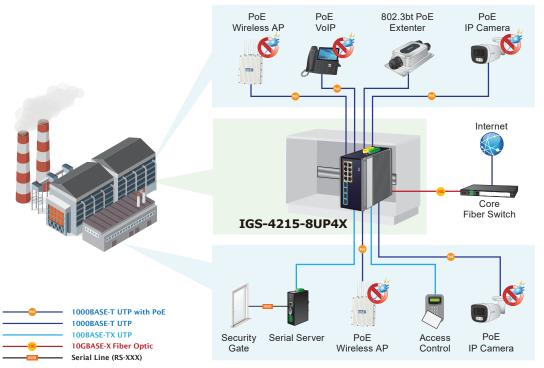
PLANET's Universal Network Management System (UNI-NMS) and CloudViewerPro app provide robust support for IT staff in effectively managing and monitoring all network devices, including the IGS-4215 series, from remote locations. Tailored for deployment in both enterprises and industries where the IGS-4215 series is utilized remotely, these systems enable the identification of bugs or faulty conditions without the need for on-site visits. With UNI-NMS or the CloudViewerPro app, businesses of all types can now be swiftly and efficiently managed through a unified platform, streamlining operational oversight.



Applications

Industrial-grade PoE+ Switch for Building Automation and Security

Suitable for buildings where security is strictly to be enforced, the IGS-4215-8UP4X, with eight 802.3bt PoE++, in-line power interfaces, can easily build a power centrally controlled for an IP phone system, IP surveillance system, and wireless AP group in the harsh Industrial environment. For instance, 8 PoE IP cameras or PoE wireless APs can be easily installed for surveillance demands or a wireless roaming environment in the industrial area can be built. Without the power-socket limitation, the IGS-4215-8UP4X makes the installation of IP cameras or wireless APs easier and more efficient.

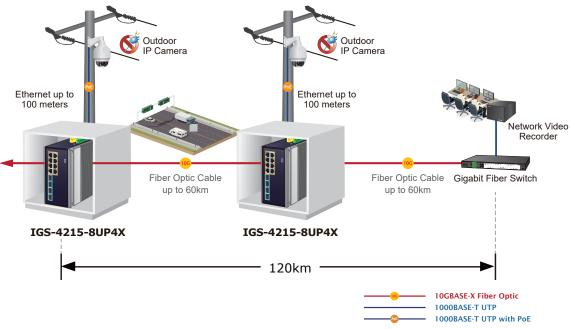




Perfect Integration Solution for IP PoE Camera and NVR System

The IGS-4215-8UP4X provides 8 10/100/1000BASE-T 802.3bt PoE++ ports which can offer sufficient PoE power to 8 PoE IP cameras at the same time. In addition, with the four 10GBASE-X SFP interfaces, the IGS-4215-8UP4X can connect to a core fiber switch and send video streams to an NVR and monitoring center. Through the high-performance switch architecture, the IGS-4215-8UP4X facilitates the recorded video files from the 8 IP cameras to be saved in the NVR systems. Furthermore, the NVR systems can be controlled and monitored in both the local LAN and the remote site via Internet. The IGS-4215-8UP4X undoubtedly brings an ideal secure surveillance system at a lower total cost.

Extending Ethernet Distance



Specifications

Product	IGS-4215-8UP4X	IGS-4215-8T4X	IGS-4215-16T4X	IGS-4215-24T4X				
Hardware Specifications								
Copper Ports	8 10/100/1000BASE-T RJ45 auto-MDI/MDI-X ports (Ports 1 to 8)	8 10/100/1000BASE-T RJ45 auto-MDI/MDI-X ports (Ports 1 to 8)	16 10/100/1000BASE-T RJ45 auto-MDI/MDI-X ports (Ports 1 to 16)	24 10/100/1000BASE-T RJ45 auto-MDI/MDI-X (Ports 1 to 24)				
PoE Injector Port	8 ports with 802.3bt PoE++ injector function (Ports 1 to 8)	-	-	-				
SFP+ Ports	4 10GBASE-SR/LR SFP+ ir	nterfaces (Port XG1 to Port	XG4)					
SIFTFUIS	Backward compatible with 1	Backward compatible with 1G/2.5GBASE-SX/LX/BX SFP transceivers						
Console	1 x USB Type C to RS232 s	1 x USB Type C to RS232 serial port (115200,8, N, 1)						
Reset Button	< 5 sec: System reboot	< 5 sec: System reboot						
Neset Button	> 5 sec: Factory default	> 5 sec: Factory default						
	Removable 6-pin terminal b	Removable 6-pin terminal block						
Connector	Pin 1/2 for Power 1; Pin 3/4	Pin 1/2 for Power 1; Pin 3/4 for fault alarm; Pin 5/6 for Power 2						
Connector	Removable 6-pin terminal b	Removable 6-pin terminal block for DI/DO interface						
	Pin 1/2 for DI 1 & 2, Pin 3/4	Pin 1/2 for DI 1 & 2, Pin 3/4 for DO 1 & 2, Pin 5/6 for GND						
Alarm	One relay output for power f	failure. Alarm relay current	carry ability: 1A @ 24V AC					
	2 digital input (DI):	2 digital input (DI):						
Digital input (DI)	Level 0: -24V~2.1V (±0.1V)	Level 0: -24V~2.1V (±0.1V)						
Digital input (DI)	Level 1: 2.1V~24V (±0.1V)							
	Input load to 24V DC, 10mA	Input load to 24V DC, 10mA max.						
Digital autout (DO)	2 digital output (DO):							
Digital output (DO)	Open collector to 24V DC, 1	Open collector to 24V DC, 100mA max.						



Power Requirements	48~54V DC	8A (max.)	9~48V DC, 2 24V AC, 0.8		9~48V DC, 2 24V AC, 2A (2.5A (max.) or (max.)	9~48V DC, 3A (max.) or 24V AC, 2A (max.)		
Power Consumption/ Dissipation	DC (system on) Max. 10.2 watts / 34.8BTU DC (Full loading) Max. 398.6 watts/1360.1BTU		DC (system on) Max. 5.57 watts / 19BTU DC (Full loading) Max. 11.6 watts / 39.6BTU AC (system on) Max. 4.7 watts / 16.04BTU AC (Full loading) Max. 10.6 watts / 36.2BTU		DC (system on) Max. 6.24 watts / 21.3BTU DC (Full loading) Max. 15.66 watts / 53.4BTU AC (system on) Max. 6 watts / 20.5BTU AC (Full loading) Max. 15 watts / 51.2BTU		DC (system on) Max. 7.2 watts / 24.55BTU DC (Full loading) Max. 20.25 watts / 69.09BTU AC (system on) Max. 6.4 watts / 21.84BTU AC (Full loading) Max. 18 watts / 61.42BTU		
Dimensions (W x D x H)	76 x 135 x 1	52 mm			86 x 135 x 15	52 mm	96 x 135 x 1	52 mm	
Weight	1361g				1403g		1863g		
Enclosure	IP30 alumin	um case							
Installation	DIN-rail kit a	ınd wall-mount	ear						
FCD Protection	Contact Disc	charge 6KV DC							
ESD Protection	Air Discharg	e 8KV DC							
	System:		System:		System:		System:		
	Power 1 (Gr	een)	Power 1 (Gre	een)	Power 1 (Gre	een)	Power 1 (Gr	reen)	
	Power 2 (Gr Alarm (Red) Ring (Green R.O.(Green) I/O (Red))	Power 2 (Green) Alarm (Red) Ring (Green) R.O.(Green) I/O (Red)		Power 2 (Green) Alarm (Red) Ring (Green) R.O.(Green) I/O (Red)		Power 2 (Green) Alarm (Red) Ring (Green) R.O.(Green) I/O (Red)		
	Per 10/100/1000T RJ45 PoE++ Port:		Per 10/100/1000T RJ45		Per 10/100/1000T RJ45		Per 10/100/1000T RJ45		
LED	Up	1000 LNK/ACT (Green) 10/100 LNK/ACT (Amber)	Up	1000 LNK/ACT (Green)	Up	1000 LNK/ACT (Green)	Up	1000 LNK/ ACT (Green)	
	Down	802.3bt (Green) 802.3at (Amber)	Down	10/100 LNK/ACT (Amber)	Down	10/100 LNK/ACT (Amber)	Down	10/100 LNK/ACT (Amber)	
	PoE Usage:		_		_		_		
	90/180/270/	360W (Amber)	-						
	Per 10G SFI	Interface:	Per 10G SFP Interface:		Per 10G SFP Interface:		Per 10G SFP Interface:		
		1G/2.5G LNK/ACT (Green) 100/10G LNK/ACT(Amber)		1G/2.5G LNK/ACT (Green) 100/10G LNK/ACT(Amber)		The state of the s		, ,	
Switching Specifications									
Switch Architecture	Store-and-F								
Switch Fabric	96Gbps/non				112Gbps/non-blocking		128Gbps/non-blocking		
Switch Throughput@64 bytes	71.43Mpps (@64 bytes			83.3Mpps @	64 bytes	95.23Mpps	@64 bytes	
MAC Address Table	16K entries								
Shared Data Buffer	12Mbits	_							
Flow Control		pause frame for re for half duple	· · · · · · · · · · · · · · · · · · ·						
Jumbo Frame	12 Kbytes								
Power over Ethernet									
PoE Standard	IEEE 802.3b	t PoE++ Type-4	-						
PoE Power Supply Type	End-span Mid-span BT		-		-		-		
Power Pin Assignment	802.3bt/UPc 3/6(+), 4/5(+ 802.3at PoE 1/2(-), 3/6(+) 802.3at PoE 4/5(+), 7/8(-)), 7/8(-) :: End-span: :: Mid-span:	-						



PoE Power Output	Per port 48V ~ 54VDC 802.3bt Type-4 mode: maximum 95 watts 802.3bt Type-3 mode: maximum 60 watts End-span mode: maximum 36 watts Mid-span mode: maximum 36 watts Force mode: maximum 95 watts	-
PoE Power Budget	Single power input: 240W maximum (depending on power input) Dual power input: 360W maximum (depending on power input) * Dual power input must be the same as DC voltage, like dual 54V.	-
Max. Number of 90W 802.3bt Type 4 PDs	4	-
Max. Number of 60W 802.3bt Type 3 PDs	6	•
Max. Number of 30W 802.3at Type 2 PDs	8	-
PoE Management Functions		
PoE Management	PD Alive Check Scheduled Power Recycling PoE Schedule PoE Usage Monitoring PoE Extension	- - -
Active PoE Device Live Detection	Yes	-
PoE Power Recycling	Yes, daily or predefined schedule	-
PoE Schedule	4 schedule profiles	
PoE Extend Mode	Yes, max. up to 250 meters	_
Layer 2 Functions	res, max. up to 200 meters	
Layer 2 i diretions	TX/RX/Both	
Dort Mirroring		
Port Mirroring	Many-to-1 monitor	
	Up to 4 sessions	
	IEEE 802.1Q tagged VLAN	P. OHANI (I')
	IEEE 802.1ad Q-in-Q tunne	ling (VLAN stacking)
	Voice VLAN	
VLAN	Protocol VLAN	
	Private VLAN (Protected po	rt)
	GVRP,	
	Management VLAN	
	Up to 256 VLAN groups, ou	
Link Aggregation	IEEE 802.3ad LACP and sta	
33 3	Supports 8 groups with 8 pc	
	IEEE 802.1D Spanning Tree	
Spanning Tree Protocol	IEEE 802.1w Rapid Spannir	
- Family 1100 F100001	IEEE 802.1s Multiple Spann	
	STP BPDU Guard, BPDU F	iltering and BPDU Forwarding
	IPv4 IGMP snooping v2, v3	
IGMP Snooping	IGMP Querier	
	Up to 256 multicast groups	
MLD Snooping	IPv6 MLD snooping v2, v3,	up to 256 multicast groups
	IPv4/IPv6 IP-based ACL/MA	AC-based ACL
Access Control List	IPv4/IPv6 IP-based ACE/M/	



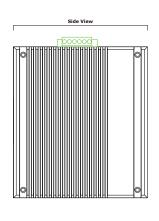
	8 manning IDc to 8 lovel priority guouse					
	8 mapping IDs to 8 level priority queues - Port number					
	- 802.1p priority					
QoS	- DSCP/IP precedence of IPv4/IPv6 packets					
	Traffic classification based, strict priority and WRR					
	Ingress/Egress Rate Limit per port bandwidth control					
	Supports ERPS, and complies with ITU-T G.8032					
Ring	Recovery time < 450ms					
Layer 3 Functions						
IP Interfaces	-	Max. 64 VLAN interfaces				
Routing Table	-	Max. 32 routing entries				
Routing Protocols		IPv4/IPv6 hardware static routing				
Security Functions						
	IPv4/IPv6 IP-based ACL/MAC-based ACL					
Access Control List	IPv4/IPv6 IP-based ACE/MAC-based ACE					
	Max. 256 ACL entries					
Port Security	Built-in RADIUS client to co-operate with RADIUS server					
•	RADIUS/TACACS+ user access authentication					
	IP-MAC port binding					
MAC Security	MAC filtering					
	Static MAC address, max. 256 static MAC entries					
	DHCP Snooping and DHCP Option82					
Enhanced Occ. 't	STP BPDU guard, BPDU filtering and BPDU forwarding					
Enhanced Security	DoS attack prevention					
	ARP inspection					
Manager of Constitute	IP source guard					
Management Functions	USB to RS232 Console					
Basic Management Interfaces	Web browser Telnet					
	SNMP v1, v2c					
Secure Management Interfaces	SSHv2, TLSv1.2, SNMP v3					
decure management interfaces	Firmware upgrade by HTTP/TFTP protocol through Ethernet network					
	Configuration upload/download through HTTP/TFTP					
	LLDP protocol					
System Management	SNTP					
	PLANET Smart Discovery Utility					
	PLANET NMS System/CloudViewer/CloudViewerPro					
	Remote/Local Syslog					
Event Management	System log					
	RFC 1213 MIB-II					
	RFC 1215 Generic Traps					
	RFC 1493 Bridge MIB					
	RFC 2674 Bridge MIB Extensions					
SNMP MIBs	RFC 2737 Entity MIB (Version 2)					
	RFC 2819 RMON (1, 2, 3, 9)					
	RFC 2863 Interface Group MIB					
	RFC 3635 Ethernet-like MIB					
	RFC 3621 Power Ethernet MIB (IGS-4215-8UP4X)					
Standards Conformance						
Regulatory Compliance	FCC Part 15 Class A, CE					
	IEC 60068-2-32 (free fall)					
Stability Testing	IEC 60068-2-27 (shock)					
	IEC 60068-2-6 (vibration)					
	IEEE 802.3 10BASE-T					
	IEEE 802.3u 100BASE-TX/100BASE-FX					
	IEEE 802.3z Gigabit SX/LX					
Standards Compliance	IEEE 802.3ab Gigabit 1000BASE-T					
Cambrida Compilario	IEEE 802.3ae 10Gb/s Ethernet					
	IEEE 802.3x Flow Control and Back Pressure					
	IEEE 802.3ad Port Trunk with LACP					
	IEEE 802.1D Spanning Tree Protocol					

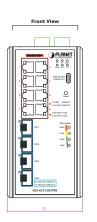


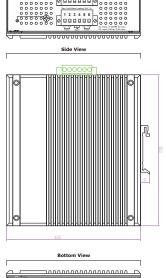
	IEEE 802.1w Rapid Spanning Tree Protocol					
	IEEE 802.1s Multiple Spanning Tree Protocol					
	IEEE 802.1p Class of Service					
	IEEE 802.1Q VLAN Tagging					
	IEEE 802.1ab LLDP					
	IEEE 802.3af Power over					
	Ethernet					
	IEEE 802.3at Power over					
	Ethernet Plus					
	IEEE 802.3bt Power over					
	Ethernet Plus Plus					
0, 1, 1, 0, 1,	IEEE 802.3az for Energy-					
Standards Compliance	Efficient Ethernet					
	RFC 768 UDP					
	RFC 783 TFTP					
	RFC 791 IP					
	RFC 792 ICMP					
	RFC 2068 HTTP					
	RFC 1112 IGMP v1					
	RFC 2236 IGMP v2					
	RFC 3376 IGMP v3					
	RFC 2710 MLD v1					
	RFC 3810 MLD v2					
	ITU-T G.8032 ERPS Ring					
Environment						
Operating Temperature	-40 ~ 75 degrees C					
Storage Temperature	-40 ~ 85 degrees C					
Humidity	5 ~ 95% (non-condensing)					

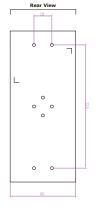
Dimensions

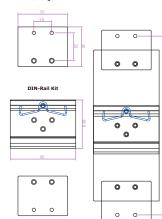
■ IGS-4215-8UP4X







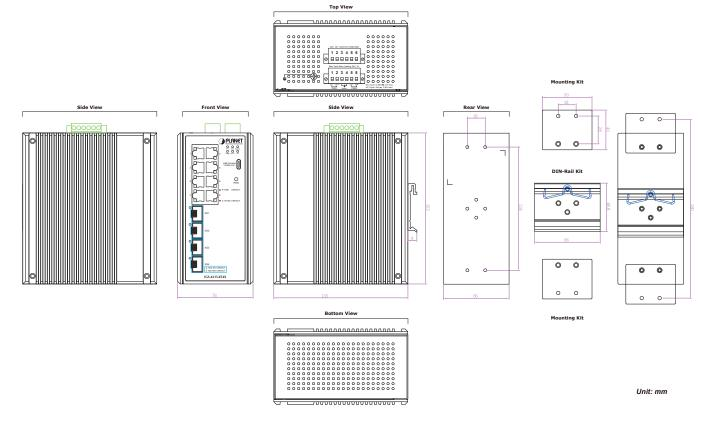




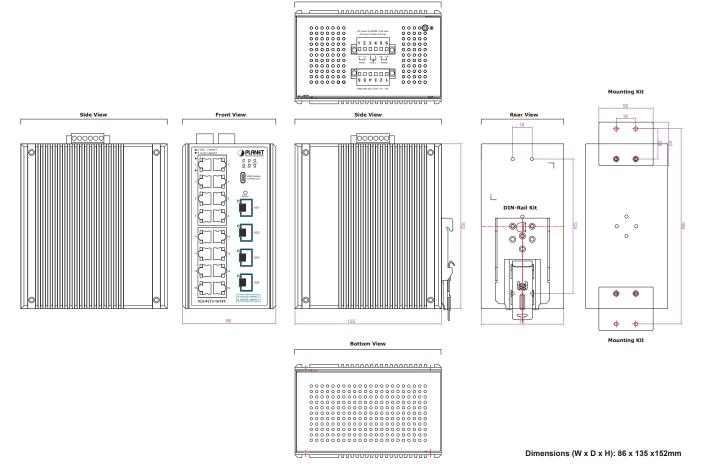
Unit: mm



■ IGS-4215-8T4X

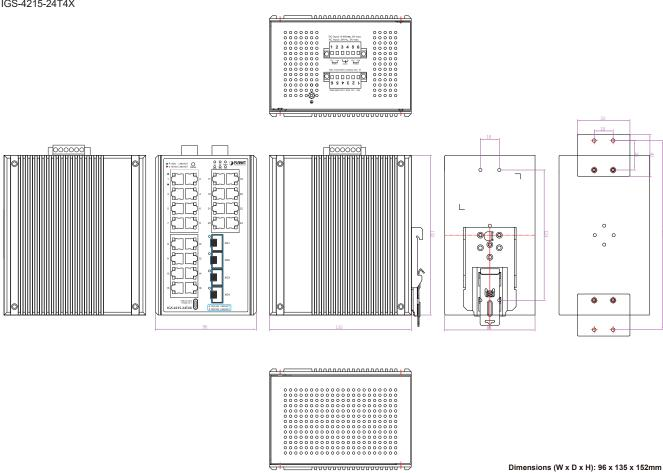


■ IGS-4215-16T4X





■ IGS-4215-24T4X



Ordering Information

IGS-4215-8UP4X	Industrial L2+ 8-Port 10/100/1000T 802.3bt PoE + 4-Port 10G SFP+ Managed Ethernet Switch (-40~75 °C)
IGS-4215-8T4X	Industrial L2+ 8-Port 10/100/1000T + 4-Port 10G SFP+ Managed Ethernet Switch (-40~75 °C)
IGS-4215-16T4X	Industrial L2+ 16-Port 10/100/1000T + 4-Port 10G SFP+ Managed Ethernet Switch (-40~75 °C)
IGS-4215-24T4X	Industrial L2+ 8-/16/24-Port 10/100/1000T + 4-Port 10G SFP+ Managed Ethernet Switch (-40~75 °C)

Related Products

IGS-R4215-24T4X	Industrial L2+ 24-Port 10/100/1000T + 4-Port 10G SFP+ Managed Ethernet Switch
IGS-R4215-24P4X	Industrial L2+ 24-Port 10/100/1000T 802.3at PoE + 4-Port 10G SFP+ Managed Ethernet Switch
IGS-4215-16P2T2S	Industrial 16-Port 10/100/1000T 802.3at PoE + 2-Port 10/100/1000T + 2-Port 100/1000X SFP Managed Ethernet Switch
IGS-4215-16T2S	Industrial 16-Port 10/100/1000T + 2-Port 100/1000X SFP Managed Ethernet Switch
IGS-4215-8UP2T2S	Industrial 8-Port 10/100/1000T 802.3bt PoE + 2-Port 10/100/1000T + 2-Port 100/1000X SFP Managed Ethernet Switch
IGS-4215-8P2T2S	Industrial 8-Port 10/100/1000T 802.3at PoE + 2-Port 10/100/1000T + 2-Port 100/1000X SFP Managed Ethernet Switch
IGS-4215-8T2S	Industrial 8-Port 10/100/1000T + 2-Port 100/1000X SFP Managed Ethernet Switch
IGS-4215-4P4T2S	Industrial 4-Port 10/100/1000T 802.3at PoE + 4-Port 10/100/1000T + 2-Port 100/1000X SFP Managed Switch (-40~75 °C)
IGS-4215-4P4T	Industrial 4-Port 10/100/1000T 802.3at PoE + 4-Port 10/100/1000T Managed Switch (-40~75 °C)
IGS-4215-4T2S	Industrial 4-Port 10/100/1000T + 2-Port 100/1000X SFP Managed Ethernet Switch



Accessories

PWR-240-48	240W 48V DC Single Output Industrial DIN-rail Power Supply (-20 ~ 70 °C)
PWR-480-48	480W 48V DC Single Output Industrial DIN-rail Power Supply (-20 ~ 70 °C)

Available SFP Modules

10 Gigabit Ethernet Transceiver (10GBASE-X SFP+)

Model	Speed (Mbps)	Connector Interface	Fiber Mode	Distance	Wavelength (TX)	Wavelength (RX)	Operating Temp.
MTB-TSR	10G	LC	Multi-Mode	300m	850nm		-40 ~ 85°C
MTB-TLR	10G	LC	Single Mode	10km	1310nm		-40 ~ 85°C
MTB-TLR40	10G	LC	Single Mode	40km	1310nm		-40 ~ 85°C
MTB-TSR2	10G	LC	Single Mode	2km	1310nm		-40 ~ 85°C
MTB-TLR20	10G	LC	Single Mode	20km	1310nm		-40 ~ 85°C
MTB-TLR60	10G	LC	Single Mode	60km	1310nm		-40 ~ 85°C
MTB-TLA20	10G	LC	Single Mode	20km	1270nm	1330nm	-40 ~ 85°C
MTB-TLB20	10G	LC	Single Mode	20km	1330nm	1270nm	-40~85°C
MTB-TLB40	10G	LC	Single Mode	40km	1330nm	1270nm	-40 ~ 85°C
MTB-TLA40	10G	LC	Single Mode	40km	1270nm	1330nm	-40 ~ 85°C
MTB-TLA60	10G	LC	Single Mode	60km	1270nm	1330nm	-40 ~ 85°C
MTB-TLB60	10G	LC	Single Mode	60km	1330nm	1270nm	-40 ~ 85°C

2.5 Gigabit Ethernet Transceiver (2500BASE-X SFP)

Model	Speed (Mbps)	Connector Interface	Fiber Mode	Distance	Wavelength (TX)	Wavelength (RX)	Operating Temp.
MGB-2GTSR	2500	LC	Multi-mode	300m	850nm		-40 ~ 85°C
MGB-2GTLR2	2500	LC	Single mode	2km	1310nm		-40 ~ 85°C
MGB-2GTLA20	2500	LC	Single mode	20km	1310nm	1550nm	-40 ~ 85°C
MGB-2GTLB20	2500	LC	Single mode	20km	1550nm	1310nm	-40 ~ 85°C
MGB-2GTLR20	2500	LC	Single mode	20km	1310nm		-40 ~ 85°C

Gigabit Ethernet Transceiver (1000BASE-X SFP)

Model	Speed (Mbps)	Connector Interface	Fiber Mode	Distance	Wavelength (nm)	Operating Temp.
MGB-TGT	1000	Copper		100m		-40 ~ 85 °C
MGB-TSX	1000	LC	Multi Mode	550m	850nm	-40 ~ 85 °C
MGB-TSX2	1000	LC	Multi Mode	2km	1310nm	-40 ~ 85 °C
MGB-TLX	1000	LC	Single Mode	10km	1310nm	-40 ~ 85 °C
MGB-TL40	1000	LC	Single Mode	40km	1310nm	-40 ~ 85 °C
MGB-TL80	1000	LC	Single Mode	80km	1550nm	-40 ~ 85 °C

Gigabit Ethernet Transceiver (1000BASE-BX, Single Fiber Bi-directional SFP)

Model	Speed (Mbps)	Connector Interface	Fiber Mode	Distance	Wavelength (TX)	Wavelength (RX)	Operating Temp.
MGB-TLA10	1000	WDM(LC)	Single Mode	10km	1310nm	1550nm	-40 ~ 85 °C
MGB-TLB10	1000	WDM(LC)	Single Mode	10km	1550nm	1310nm	-40 ~ 85 °C
MGB-TLA20	1000	WDM(LC)	Single Mode	20km	1310nm	1550nm	-40 ~ 85 °C
MGB-TLB20	1000	WDM(LC)	Single Mode	20km	1550nm	1310nm	-40 ~ 85 °C
MGB-TLA40	1000	WDM(LC)	Single Mode	40km	1310nm	1550nm	-40 ~ 85 °C
MGB-TLB40	1000	WDM(LC)	Single Mode	40km	1550nm	1310nm	-40 ~ 85 °C
MGB-TLA80	1000	WDM(LC)	Single Mode	80km	1310nm	1550nm	-40 ~ 85 °C
MGB-TLB80	1000	WDM(LC)	Single Mode	80km	1550nm	1310nm	-40 ~ 85 °C
MGB-TLA120	1000	WDM(LC)	Single Mode	120km	149nm	1550nm	-40 ~ 85 °C
MGB-TLB120	1000	WDM(LC)	Single Mode	120km	1550nm	1490nm	-40 ~ 85 °C

Fast Ethernet Transceiver (100BASE-X SFP)

Model	Speed (Mbps)	Connector Interface	Fiber Mode	Distance	Wavelength (nm)	Operating Temp.
MFB-TFX	100	LC	Multi Mode	2km	1310nm	-40 ~ 85 °C
MFB-TF20	100	LC	Single Mode	20km	1550nm	-40 ~ 85 °C



Fast Ethernet Transceiver (100BASE-BX, Single Fiber Bi-directional SFP)

Model	Speed (Mbps)	Connector Interface	Fiber Mode	Distance	Wavelength (TX)	Wavelength (RX)	Operating Temp.
MFB-TFA20	100	WDM(LC)	Single Mode	20km	1310nm	1550nm	-40 ~ 85 °C
MFB-TFB20	100	WDM(LC)	Single Mode	20km	1550nm	1310nm	-40 ~ 85 °C
MFB-TFA40	100	WDM(LC)	Single Mode	40km	1310nm	1550nm	-40 ~ 85 °C
MFB-TFB40	100	WDM(LC)	Single Mode	40km	1550nm	1310nm	-40 ~ 85 °C

Tel: 886-2-2219-9518 Email: sales@planet.com.tw Fax: 886-2-2219-9528 www.planet.com.tw



IGS-4215 Series